# EXC-U80ADB0 LED Linear light



Application Environment: Indoor
Outdoor

#### **Product description:**

EXC-U80ADB0 full color series product are compact and invisible SMD LED linear light with aluminum shell for outdoor landscape decoration. The fixture can integrate entirely with the building, not affect the building appearance in daytime and show wonderful lighting effect at night. EXC-U80ADB0 can be applicable for super large area displaying or outline the building. It also can be used to decorate facade inside and outside, also reinforce the normal lighting function.


#### **Features**

- Very compact design, only 23mm thickness.
- Invisible design concept, combine with building very well
- Aluminum alloy lamp body with low thermal resistance path heat dissipation design
- Outdoor lightning protection and electrostatic discharge (ESD) protection design
- Design of top hanging line, simple and convenient installation;
- All aluminum metal, ultra-thin design, high grade, graceful structure;

Basic Specifications		
Color Range	W(2200K-6500K), RGB	
Working Voltage	DC24V	
Max. Power Consumption	12W, 15W(White)	
Light Source	48, 60 pcs SMD LEDs	
LED chip Brand	Optional(Cree, OSRAM, Lumileds, Epistar, etc)	
CRI	80	
Control	DMX512, ON/OFF	
Segment	1(W), 8(RGB)	
Source Life	50,000 h	

FXC 要 克	,	聚焦LED点光源 专注LED景观照明
Housing	High strength aluminum alloy	Focus on LED Pixel Light, Specialized in LED Landscape Lighting.
Cover	Acrylic	
Weight	1.3Kg	
Working Temperature	-40°C to 60°C	
Storage Temperature	-40°C to 70°C	
Protection Rating	IP66	
Efficiency flux	20LM/W(White), 10LM/W(RGB)	
Beam Angle	≥110°	

Host Controller	EXC-5200			
Slave Controller	EXC-2905T1			
Signal Cable	EXC-LED outdoor special cable			
Light Intensity Distribution				
Light Intensity Chart	-90° -80° -70° -60° -50° -40° -30° -20° -10° 0 10° 20° 30° 40°  — C0/180 110° — C90/270 110°			





Focus on LED Pixel Light, Specialized in LED Landscape Lighting

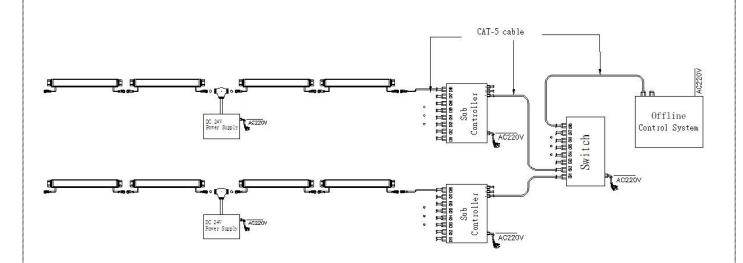
# **Installation Diagram Mounting Accessories:** 85.00 9.00 20 8 8 S Facade installation self-tapping screw Installation carrier lighting fixture Support plate lighting fixture Support plate mounting base Fixed pad retain screw Installation mounting base lighting fixture carrier



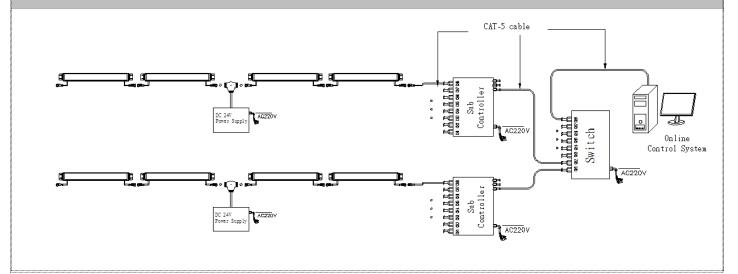
# System connection diagram:

- 1. Host controller should connect with slave controller. Working voltage for controllers are AC220V.
- 2. On-line main controller should connect with slave controller, on-line main controller and sub controller working voltage are AC220V.
- 3. each sub-controller with 8 ports, with each port 512 pixels, supporting data converter, supports 100 meters ultra-long haul transmission.
- 4. The CAT-5 e. cable distance should be within 100 meters between host controller and slave controller, between slave controllers and switch, etc.

### Offline Controlling System Diagram

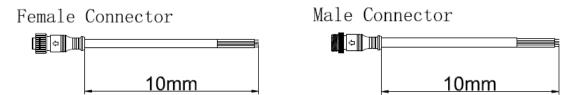


#### **Online Controlling System Diagram**

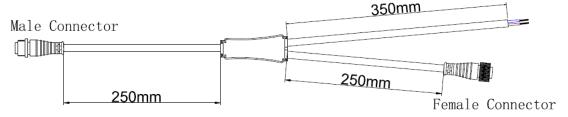




# 1: Female and Male Connector( Connect to first dot light for signal transmission)



# 2: Y Shape Connector(For power Distribution)



# 3: Interconnection Cable(1.3M,3M,5M is standard length)



# 4: End Cap

