EXC-W30CRL Multi-pixel LED Wall Washer



Application Environment: Indoor Outdoor

Description

EXC-W30CRL white color series are high power outdoor landscape LED wall washer with low strength aluminum alloy housing by EXC-LED. EXC-W30CRL can be used for accent lighting or flood lighting, such as building facade, bridge, stage, etc. customized lighting fixture length available.

Features

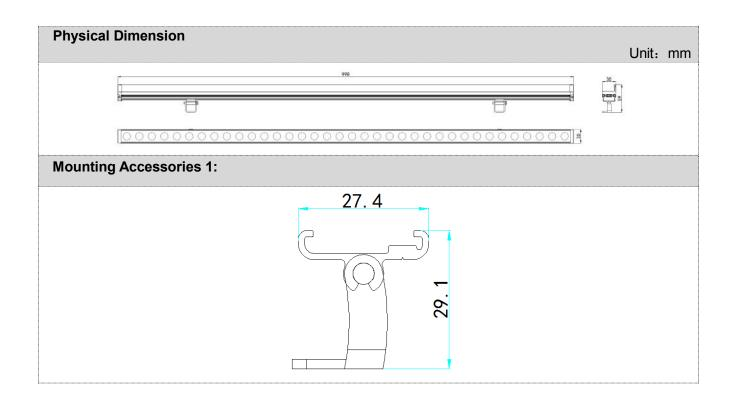
- Only 30mm width, very compact design
- Patented comb-like convection design ensure better heat dissipation
- Low thermal resistance path heat dissipation design
- Design of unique waterproof and ventilation
- Outdoor lighting protection and electrostatic discharge (ESD) protection design
- Projection distance: 1-1.5m

Basic Specifications		
Color Range	W(2200K-6500K)	
Light Source	36 pcs LEDs	
Working Voltage	DC 24V	
Max. Power Consumption	12W	
Control	ON/OFF	
Segment	1	
Grey Scale	/	
Source Life	50,000 h	
RDM	Optional	
LED chip Brand	Optional(Cree, OSRAM, Lumileds, Epistar, etc)	
Housing	High Strength Aluminum	
Cover	Tempered glass	
Weight	0.75KG	
Working Temperature	-40°C to 60°C	
Storage Temperature	-40°C to 70°C	



•	Protection Rating	IP66
	Light Intensity	840LM
	Beam Angle	20°

	EXC-5200
Host Controller	
Slave Controller	EXC-2905T1
Signal Cable	EXC-LED outdoor special cable
Light Intensity Distribution	
Light Intensity Chart	-90 -60 -30 -30 -30 -30 -30 -30 -30 -30 -30 -3

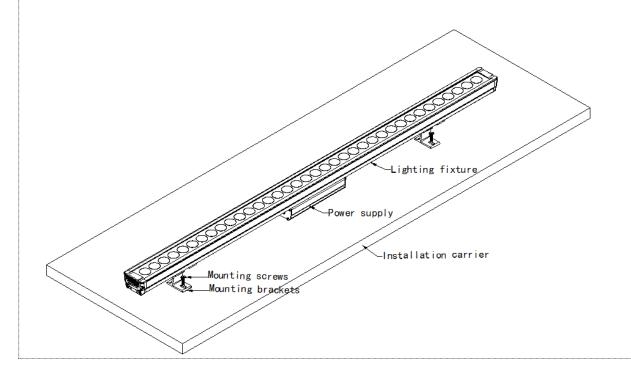




Installation Diagram

Step 1: Use M6 expansion screw and fix the mounting seat to the required position as shown. And specific spacing according to lamp length requirements.

Step2: Fix the screws.

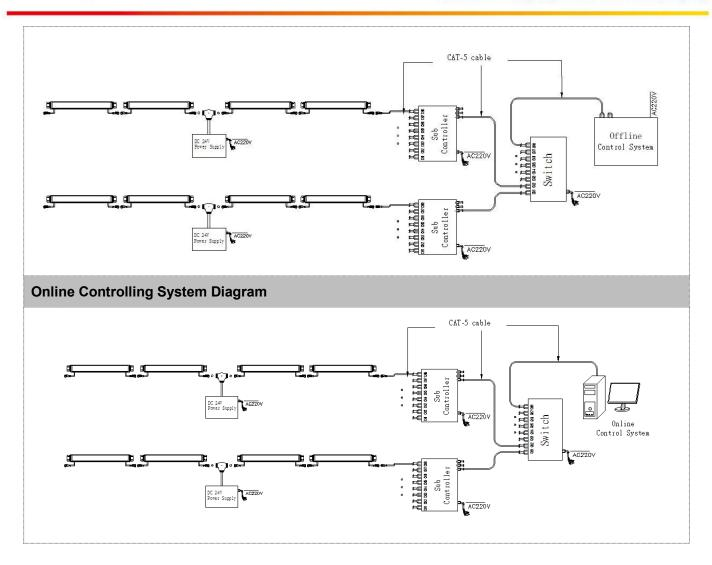


System connection diagram:

- 1. Host controller should connect with slave controller. Working voltage for controllers are AC220V.
- 2. On-line main controller should connect with slave controller, on-line main controller and sub controller working voltage are AC220V.
- 3. each sub-controller with 8 ports, with each port 512 pixels, supporting data converter, supports 100 meters ultra-long haul transmission.
- 4. The CAT-5 e. cable distance should be within 100 meters between host controller and slave controller, between slave controllers and switch, etc.

Offline Controlling System Diagram







Accessories: 1: Female and Male Connector(Connect to first dot light for signal transmission) Male Connector Female Connector ٥ 10mm 10mm 2: Y Shape Connector(For power Distribution) 350mm Male Connector 250mm 250mm Female Connector 3: Interconnection Cable(1.3M,3M,5M is standard length) Male Connector Female Connector 4: End Cap Male Connector Male Connector